







2023



WWW.PAFIRE.CA

Contents

Staffing Highlights:	2
Fleet and Equipment Changes	2
Training / Safety	3/4
Response Statistics (Suppression Division)	4/5
Response Statistics (RM of Prince Albert)	5
Prevention / Inspections Division	6/7
Financial	8
Other Notables:	8

2023 PAFD Year in Review

Staffing Highlights:

- The Prince Albert Fire Department consists of:
 - o Fifty-two (52) uniformed members.
 - Six (6) out of scope personnel
 - (1) Fire Chief
 - (1) Deputy Chief
 - (4) Battalion Chiefs
 - Forty-six (46) in scope personnel (IAFF 510)
- Full time, career department operating from one (1) location
- Three (3) Retirements.
- Six (6) Probationary Firefighters were hired from the 2022 Recruit selection process.

Fleet/Equipment Change:

• The Fire Department added three (3) Scott X3 Pro Self-Contained Breathing Apparatus to our firefighting inventory at a cost of approximately \$29,500.00. These SCBA are a part of an on-going SCBA replacement program to replace aging SCBA.

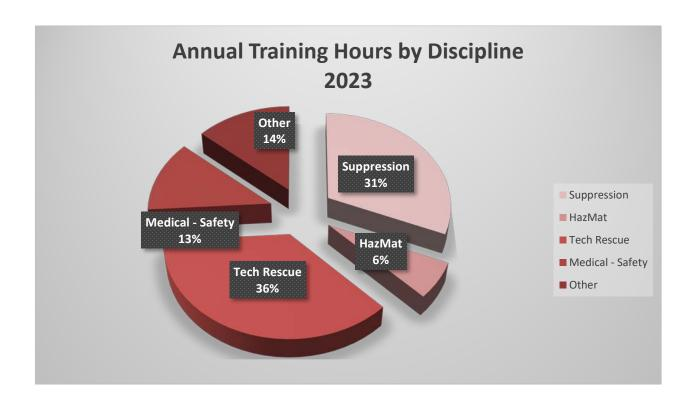


 Prince Albert Fire Department in conjunction with Fleet Services began the process of replacing Engine 14. E14 has been in-service as a frontline apparatus since 2007. The department sought a custom-built Engine that would meet our specified requirements.
In June of 2023 a tender was awarded to Westvac Industrial Ltd. at a cost of approximately \$1,300,000.00. We are expecting delivery in late 2025 or early 2026.

Training / Safety

- 9 members attended and completed the requirements for NFPA 1006 and 2500 Rope Rescue Operations accreditation.
- 9 members attended and completed the requirements for NFPA 1600 and 2500 Rope Rescue Technician accreditation.
- All members attended and participated in vehicle extrication training.
- 11 members attended and completed the requirements for UTV operator's certification.
- 4 members attended 40 hours of instruction and evaluation to become certified Fire Ground Survival Instructors.
- All members received 40 hours of instruction in Fire Ground Survival from our in-house trainers.
- 10 members attended and completed the requirements for NFPA 1006 Structural Collapse Level 1 accreditation.
- I member attended and received certification as a EMR instructor through St. John Ambulance.
- 3 of 4 Platoons received 96 hours of instruction and evaluation to be re-certified as Emergency Medical Responders from our in-house trainer.
- Regular platoon training exceeded **7,932.5** total person training hours
 - o Fire / Suppression Training accounted for 31% of the total hours
 - O HazMat Training accounted for 6% of the total hours
 - O Technical Rescue Training accounted for 36% of the total hours
 - o EMS / Safety training accounted for 13% of the total hours
 - Other training accounted for 14% of the total hours





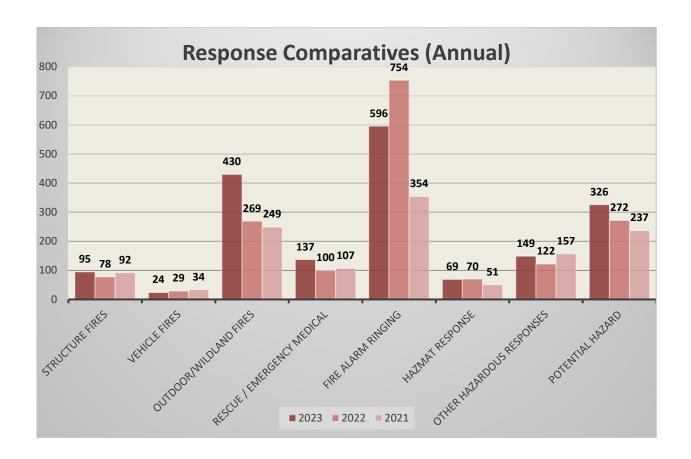
Response Statistics (Suppression Division)

• In 2023 the PAFD responded to 1826 calls for assistance

Туре	2023	2022	2021	% Change Over Previous Year
Structure Fires	95	78	92	22%
Vehicle Fires	24	29	34	-17 %
Outdoor / Wildland Fires	430	269	249	60 %
Rescue / Emergency Medical	137	100	107	37 %
Fire Alarms Ringing (no fire)	596	754	354	-21%
Haz-Mat Response	69	70	51	-1 %
Other Hazardous Responses	149	122	157	<i>22</i> %
Potential Hazard Responses	326	272	237	20 %
Total Responses	1826	1696	1283	8%

^{*** &}quot;Other Hazardous Responses" includes motor vehicle collisions with no entrapment, carbon monoxide calls, and possible smell of natural gas calls.

^{*** &}quot;Potential Hazards" are incidents that the department was called to but did not have a threat to public safety. For example, a response to someone in the river, but they were able to exit on their own.



Response Statistics (RM of Prince Albert)

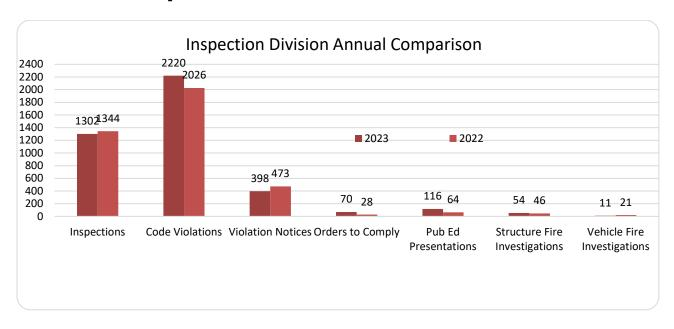
 The Prince Albert Fire Department responded to Thirty-Two (32) calls for service in the RM of Prince Albert in 2023 (an increase of 78% over 2022).
A breakdown on the calls for service are as follows:

Structure fire	4
Brush or brush-and-grass mixture fire	3
Extrication, rescue, Other	3
Grass fire	7
Outside rubbish, trash or waste fire	2
Vehicle fire	10
Wellness Check	3
Total	32

Prevention / Inspections Division

2023 Inspection Division Annual Report					
Activity Type			% Change		
	2023	2022			
Inspections	1302	1344	-3%		
Code Violations	2220	2026	10%		
Violation Notices	398	473	-16%		
Orders to Comply	70	28	150%		
Pub Ed Presentations	116	64	81%		
Structure Fire Investigations	54	46	17%		
Vehicle Fire Investigations	11	21	48%		
Total Inspection / Prevention Activities	4171	4002	4%		

- Orders to Comply are typically resolved prior to taking further action.
- Most common violation noted from inspecting multi-residential and businesses occupancies are primarily *Portable Fire Extinguisher 'Due for Service'* (Section 6.2.1.1 (1)), Fire Separation Deficiencies (Section 2.2) and Emergency Lighting/Exit Signs (section 2.7.3 of the National Fire Code of Canada).
- Public Safety Compliance Inspections took place monthly, and inspectors have been working with licensed establishment owners to ensure their occupancies are in compliance with code.



Prevention / Inspections Division



• The Prevention and Suppression Divisions conducted 13 Public Fire Safety presentations to various groups in the City.

Public Fire Safety initiatives include:

- o Fire Safety Plan Creation Assistance.
- o Approved Home Operators Fire Safety Presentation.
- o Fire Safety Talk for New Immigrants and Seniors.
- O School Presentations.
- o Babysitting Course.
- o Ice Safety.
- o Open House.
- o Daycare Fire Safety Presentations.
- Six *Emergency Demolition Orders* were issued in 2023.

Financial

Details of the financial position of the Fire Department are captured in the 2023 Consolidated Financial Statement for the City of Prince Albert.

Other Notables:

- Continued with an enhanced prescriptive burn program to strategically burn targeted grasslands areas to reduce the available fuels available for malicious ignitions.
- Fire Crews attended thirty-three (33) community related activities to promote fire safety and the PAFD.

